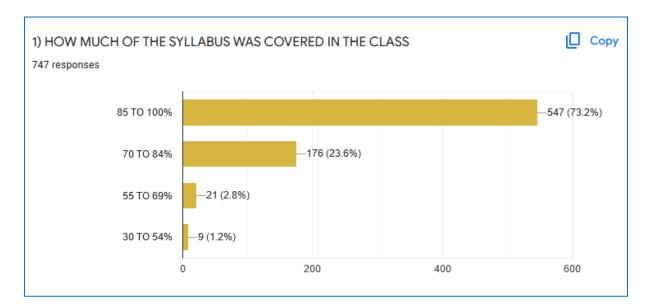
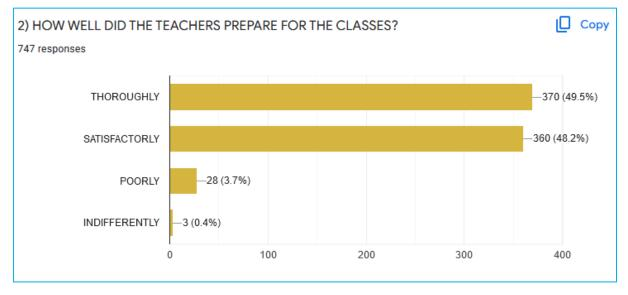
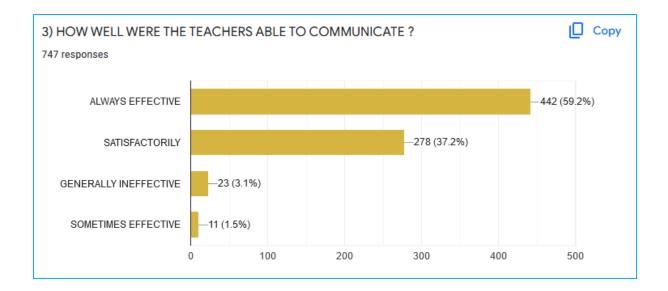


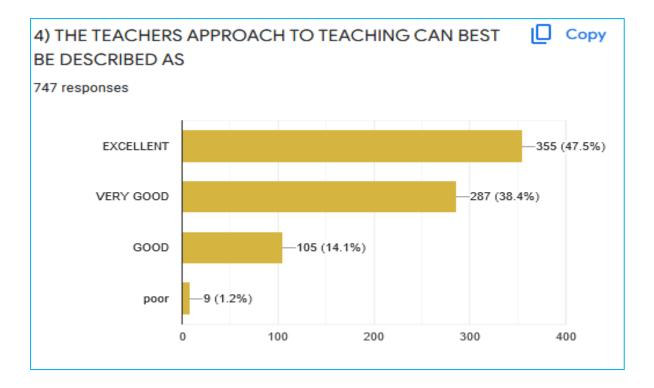
FEEDBACK REPORTS – 2020-21

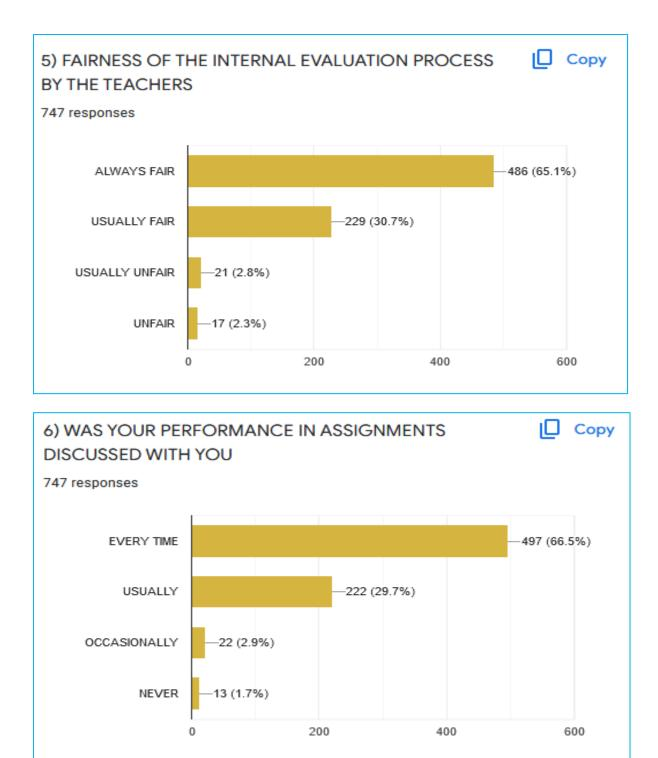
Students Feedbacks

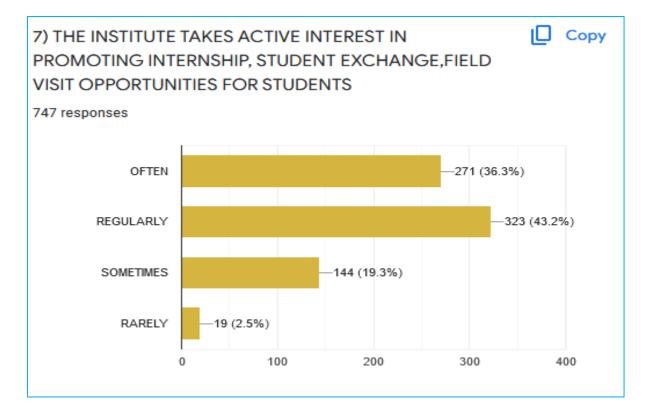


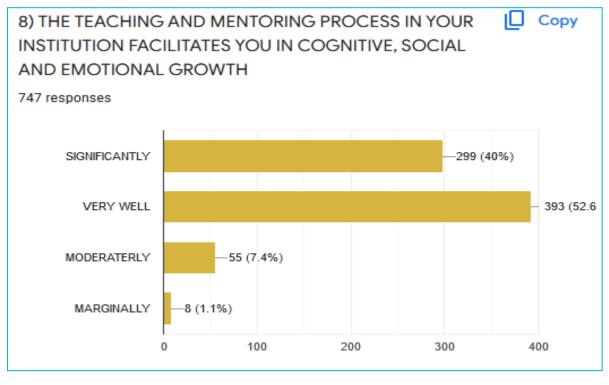


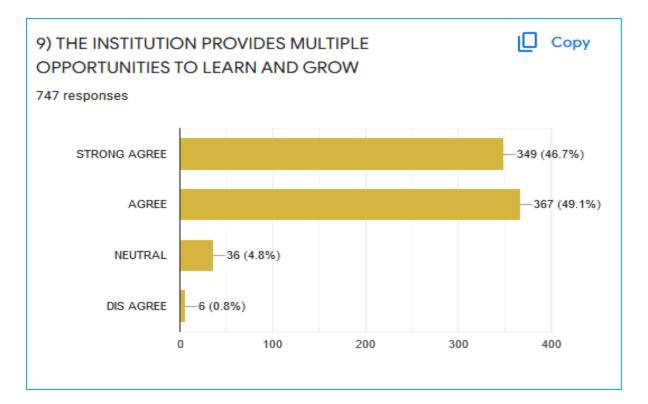


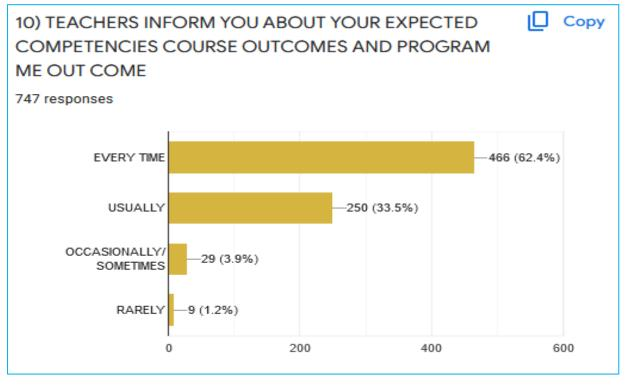


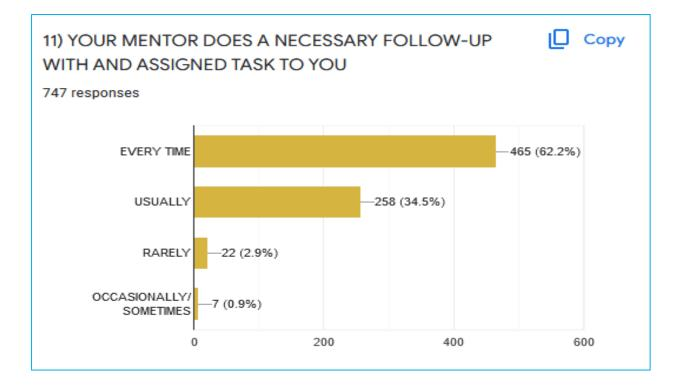


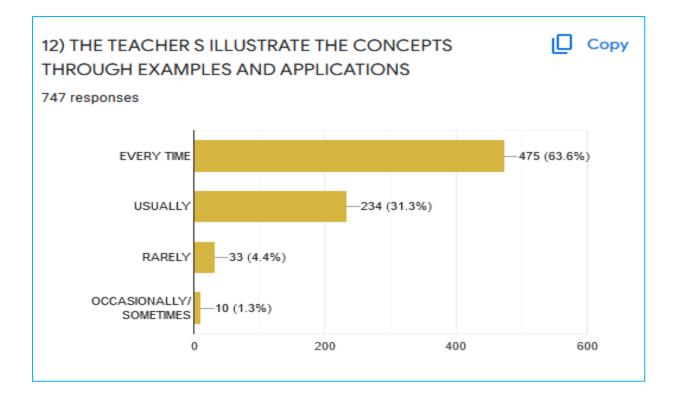


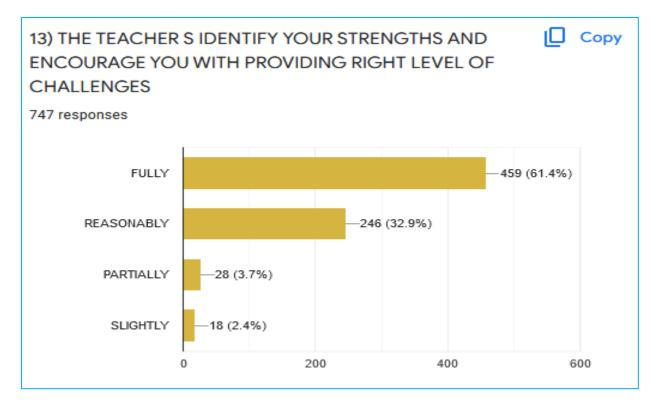


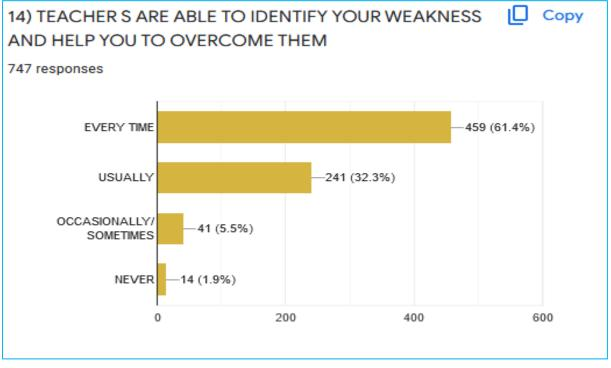


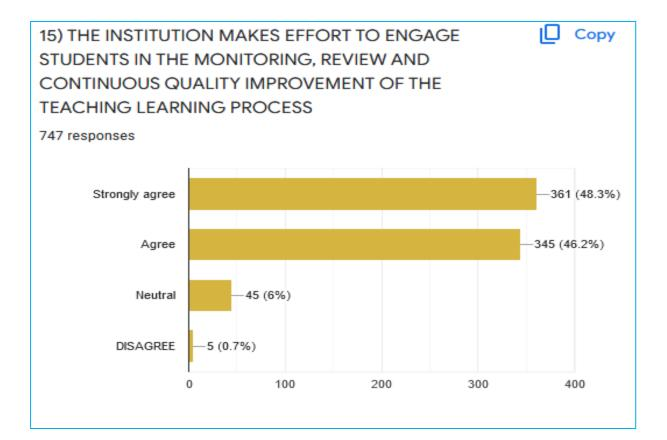












16) THE INSTITUTE/ TEACHERS USE STUDENTS CENTRIC Copy METHODS, SUCH AS EXPERIENTIAL LEARNING, PARTICIPATION LEARNING AND PROBLEM SOLVING METHODOLOGIES FOR ENHANCING LEARNING EXPERIENCES 747 responses TO A GREAT EXTENT MODERATE Very little -43 (5.8%)

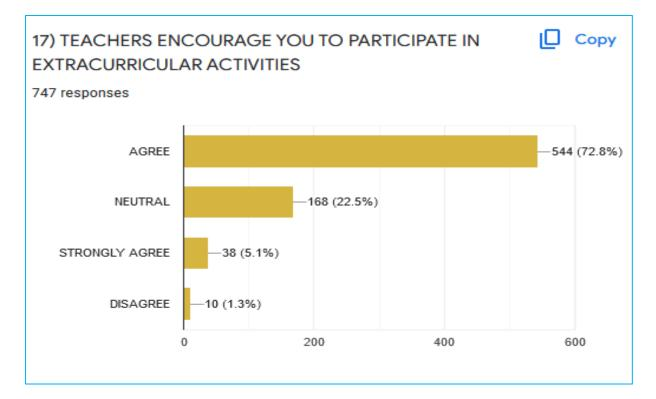
100

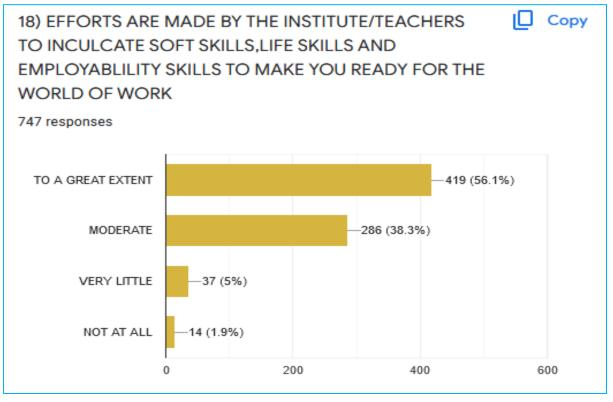
0

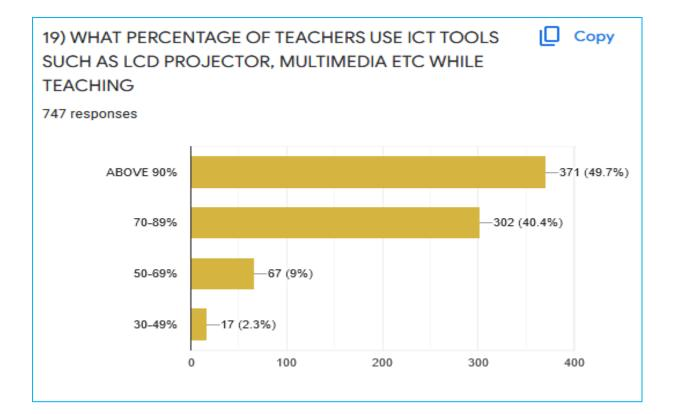
200

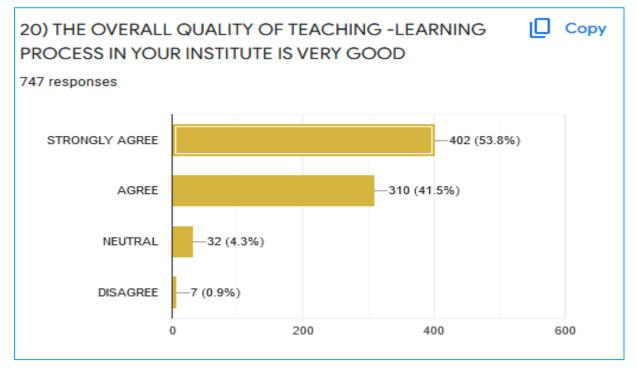
300

400









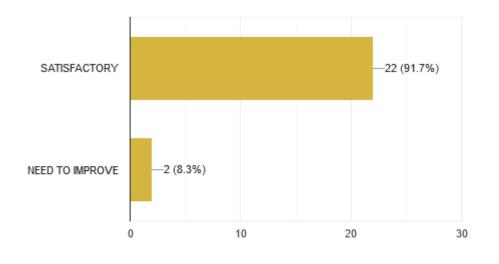
s.no	Description	85 to 100%	70 to 84%	55 to 69%	30 to 54%
1	How much of the syllabus was covered in the class	547(73.2%)	176(23.6%)	21(2.8%)	9(1.2%)
2	How well did the teachers prepare for the classes?	Thoroughly	Satisfactorily	Poorly	Indifferently
		370(49.5%)	360(48.2%)	28(3.7%)	3(0.4%)
3	How well were the teachers able to communicate?	Always	Satisfactorily	Generally/Ine	Sometimes
		effective		ffective	Effective
		442(59.2%)	278(37.2%)	23(3.1%)	11(1.5%)
4	The teachers approach to teaching can best be	Excellent	Very good	Good	Poor
_	described as	355(47.5%)	287(38.4%)	105(14.1%)	9(1.2%)
5	Fairness of the internal evaluation process by the teachers	Always Fair	Usually Fair	Usually Unfair	Unfair
		486(65.1%)	229(30.7%)	21(2.8%)	17(2.3%)
6	Was your performance in assignments discussed	Every Time	Usually	Occasionally	Never
_	with you	497(66.5%)	222(29.7%)	22(2.9%)	13(1.7%)
7	The institute takes active interest in promoting	Often	Regularly	Sometimes	Rarely
	internship, student exchange, field visit opportunities for students	271(36.3%)	323(43.2%)	144(19.3%)	19(2.5%)
8	The teaching and mentoring process in your	Significantly	Very well	Moderately	Marginally
	institution facilitates you in cognitive, social and emotional growth	299(40%)	393(52.6%)	55(7.4%)	8(1.1%)
9	The institution provides multiple opportunities to	Strong agree	Agree	Neutral	Disagree
	learn and grow	349(46.7%)	367(49.1%)	36(4.8%)	6(0.8%)
10	Teachers inform you about your expected competencies course outcomes and program me	Every time	Usually	Occasionally/ Sometimes	Rarely
	out come	466(62.4%)	250(33.5%)	29(3.9%)	9(1.2%)
11	Your mentor does a necessary follow-up with and assigned task to you	Every time	Usually	Rarely	Occasionally/ sometimes
		465(62.2%)	258(34.5%)	22(2.9%)	7(0.9%)
12	The teachers illustrate the concepts through examples and applications	Every time	Usually	Rarely	Occasionally/ sometimes
		475(63.6%)	234(31.3%)	33(4.4%)	10(1.3%)
13	The teachers identify your strengths and	Fully	Reasonably	Partially	Slightly
	encourage you with providing right level of challenges	459(61.4%)	246(32.9%)	28(3.7%)	18(2.4%)
14	Teacher s are able to identify your weakness and help you to overcome them	Every time	Usually	Occasionally/ Sometimes	Never
		459(61.4%)	241(32.3%)	41(5.5%)	14(1.9%)
15	The institution makes effort to engage students in the monitoring, review and continuous quality	Strongly agree	Agree	Neutral	Disagree
	improvement of the teaching learning process	361(48.3%)	345(46.2%)	45(6%)	5(0.7%)
16	The institute/ teachers use students centric methods, such as experiential learning,	To A Great Extent	Moderate	Very little	Not at all
	participation learning and problem solving methodologies for enhancing learning experiences	370(49.5%)	332(44.4%)	43(5.8%)	10(1.3%)
17	Teachers encourage you to participate in extracurricular activities	Agree	Neutral	Strongly Agree	Disagree
		544(72.8%)	168(22.5%)	38(5.1%)	10(1.3%)
18	Efforts are made by the institute/teachers to	To A Great	Moderate	Very little	Not at all
	inculcate soft skills, life skills and employability	Extent			

	skills to make you ready for the world of work	419(56.1%)	286(38.3%)	37(5%)	14(1.9%)
19	9 What percentage of teachers use ICT tools such as	Above 90%	70-89%	50-69%	30-49%
	LCD projector, multimedia etc while teaching	371(49.7%)	302(40.4%)	67(9%)	17(2.3%)
20	0 The overall quality of teaching -learning process in	Strongly	Agree	Neutral	Disagree
	your institute is very good	agree			
		402(53.8%)	310(41.5%)	32(4.3%)	7(0.9%)

Employer/ Industrialist Feedback

1) JUDGE THE CURRICULUM ON PROVISIONS FOR THE COPY FOLLOWING TECHNICAL SKILLS FOR EMPLOYABILITY

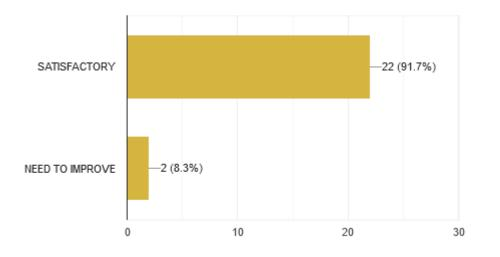
24 responses



Сору

2) SUFFICIENCY OF THEORETICAL BACKGROUND AND PRACTICAL APPLICATIONS

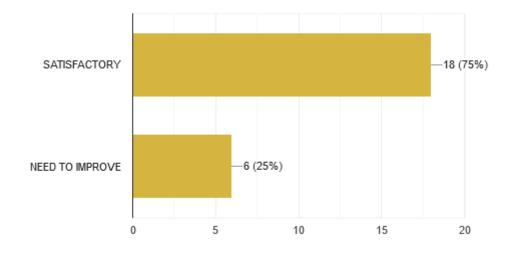
24 responses



3) CREATIVITY & INNOVATIONS

Copy

24 responses

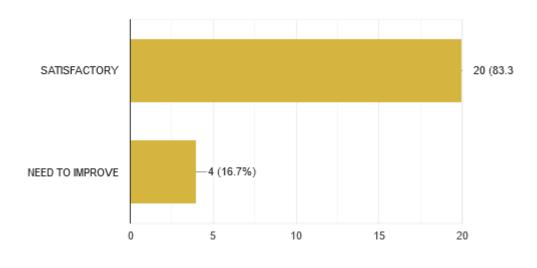


4) RELEVANCE OF COURSE CONTENT

Сору

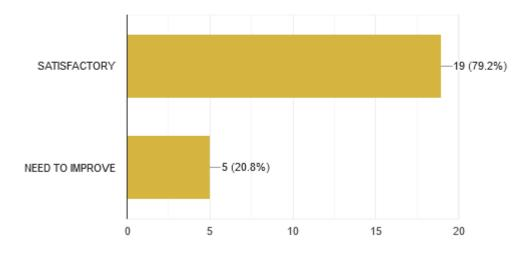
Сору

24 responses



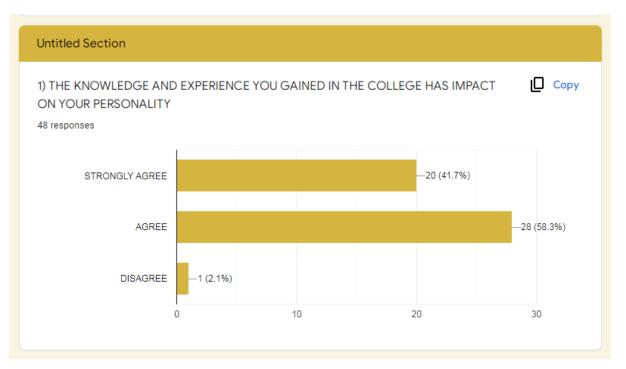
5) SOFT SKILLS AND COMMUNICATION SKILLS

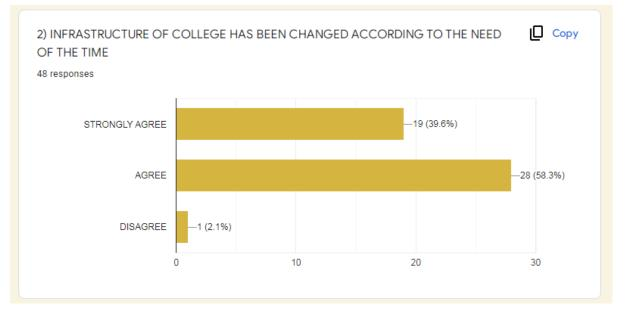
24 responses

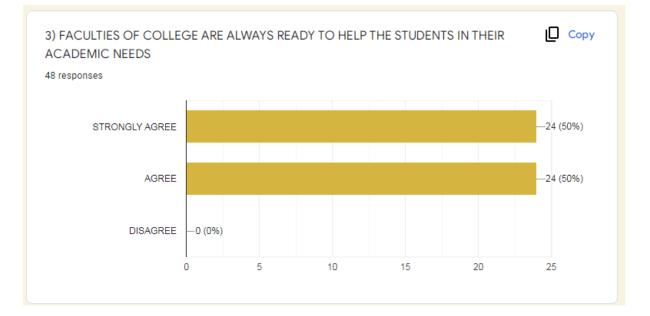


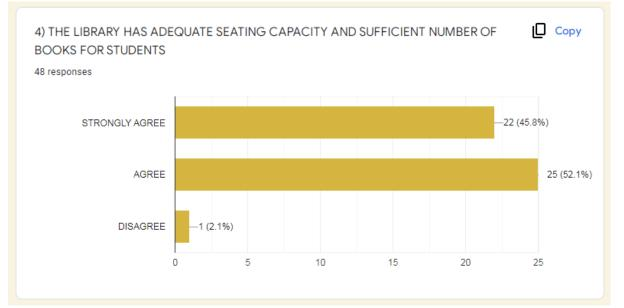
S.no	Description	Satisfactory	Need to Improve
1	Judge the Curriculum on provisions for the following Technical	22(91.7%)	2(8.3%)
	Skills for Employability		
2	Sufficiency of Theoretical Background and Practical	22(91.7%)	2(8.3%)
	Applications		
3	Creativity & Innovations	18(75%)	6(25%)
4	Relevance of Course content	20(83.3%)	4(16.7%)
5	Soft Skills and Communication Skills	19(79.2%)	5(20.8%)

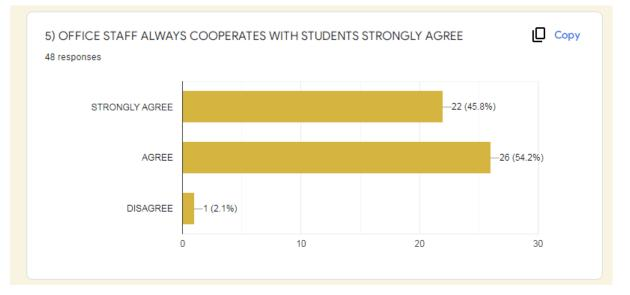
ALUMNI FEEDBACK

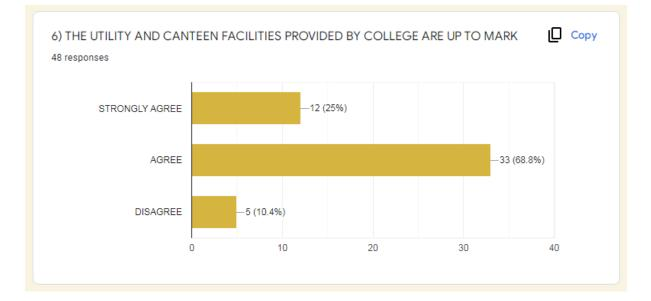


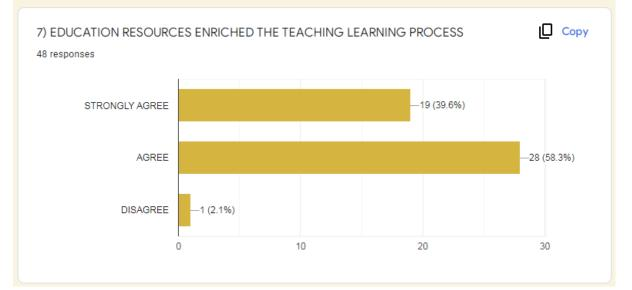


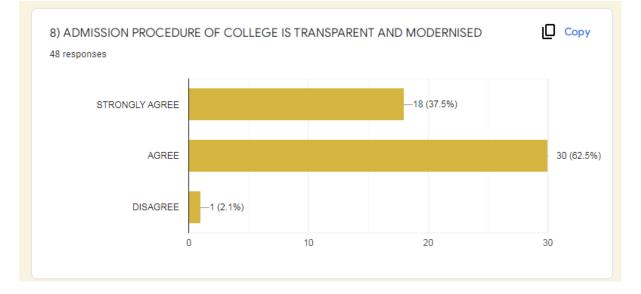


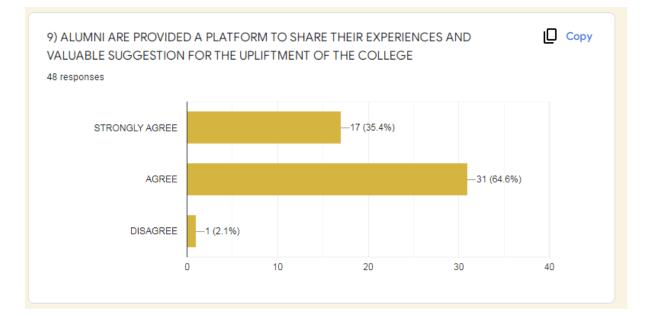


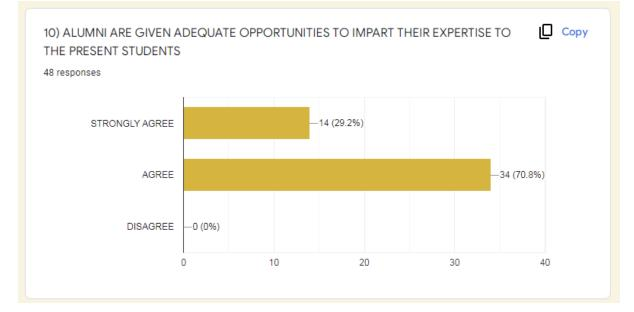


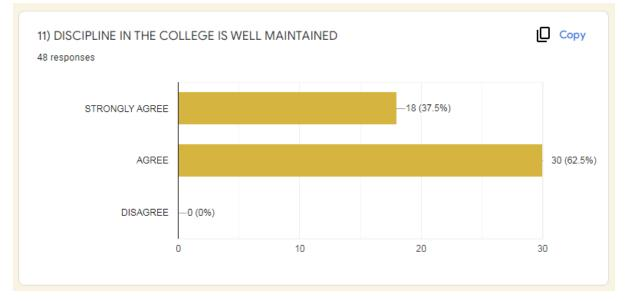












S.No	Description	Strongly	Agree	Disagree
		Agree		
1	THE KNOWLEDGE AND EXPERIENCE YOU			
	GAINED IN THE COLLEGE HAS IMPACT ON	20 (41.7%)	28(58.3%)	1 (2.1%)
	YOUR PERSONALITY			
2	INFRASTRUCTURE OF COLLEGE HAS			
	BEEN CHANGED ACCORDING TO THE	19(39.6%)	28(58.3%)	1(2.1%)
	NEED OF THE TIME			
3	FACULTIES OF COLLEGE ARE ALWAYS			
	READY TO HELP THE STUDENTS IN THEIR	24(50%)	24(50%)	0(0%)
	ACADEMIC NEEDS			
4	THE LIBRARY HAS ADEQUATE SEATING			
	CAPACITY AND SUFFICIENT NUMBER OF	22(45.8%)	25 (52.1%)	1(2.1%)
	BOOKS FOR STUDENTS			
5	OFFICE STAFF ALWAYS COOPERATES	22(45.8)	26(54.2%)	1(2.1%)
	WITH STUDENTS STRONGLY AGREE			
6	THE UTILITY AND CANTEEN FACILITIES	12(25%)	33(68.8%)	5(10.4%)
	PROVIDED BY COLLEGE ARE UP TO MARK			
7	EDUCATION RESOURCES ENRICHED THE	19(39.6%)	28(58.3%)	1(2.1%)
-	TEACHING LEARNING PROCESS			
8	ADMISSION PROCEDURE OF COLLEGE IS	18(37.5%)	30(62.5%)	1(2.1%)
-	TRANSPARENT AND MODERNISED			
9	ALUMNI ARE PROVIDED A PLATFORM TO			
	SHARE THEIR EXPERIENCES AND	17(35.4%)	31(64.6%)	1(2.1%)
	VALUABLE SUGGESTION FOR THE			
10	UPLIFTMENT OF THE COLLEGE			
10	ALUMNI ARE GIVEN ADEQUATE	14(20,20())	24(70,00)	0(00()
	OPPORTUNITIES TO IMPART THEIR	14(29.2%)	34(70.8%)	0(0%)
11	EXPERTISE TO THE PRESENT STUDENTS	10(27.5%)	20(62.50()	0(00()
11	DISCIPLINE IN THE COLLEGE IS WELL	18(37.5%)	30(62.5%)	0(0%)
	MAINTAINED			